HIGH FEELS



Standard Sizes

SIZE GUIDE 35–43

We recommend to order our boots and closed shoes one size bigger than our sandals.

SANDALS: Place a pen with the tip on the dot and adjust your foot on the sheet. The pen goes between your big toe and second toe. If this outline fits you well, we recommend to Order size 35 for sandals The print control line must be 10 cm Make sure to print this page

in 100% scale / original size

(Disable automatic page adjustment)

We recommend to order our boots and closed shoes one size bigger than our sandals.

SANDALS: Place a pen with the tip on the dot and adjust your foot on the sheet. The pen goes between your big toe and second toe. If this outline fits you well, we recommend to

Order size

36 for sandals

The print control line must be 10 cm Make sure to print this page

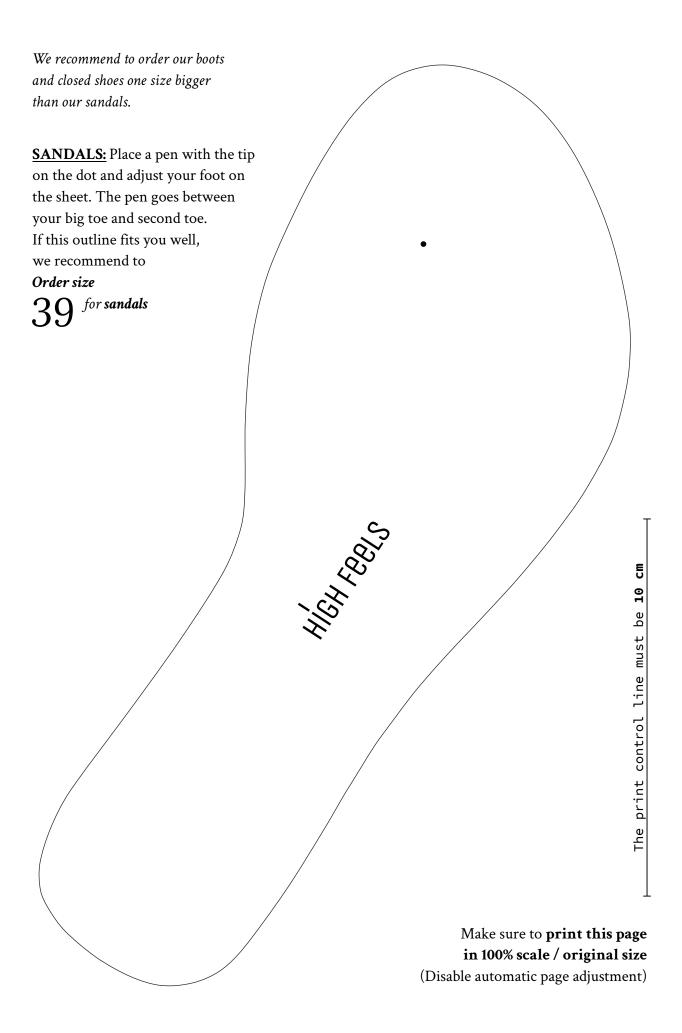
Make sure to **print this page** in 100% scale / original size

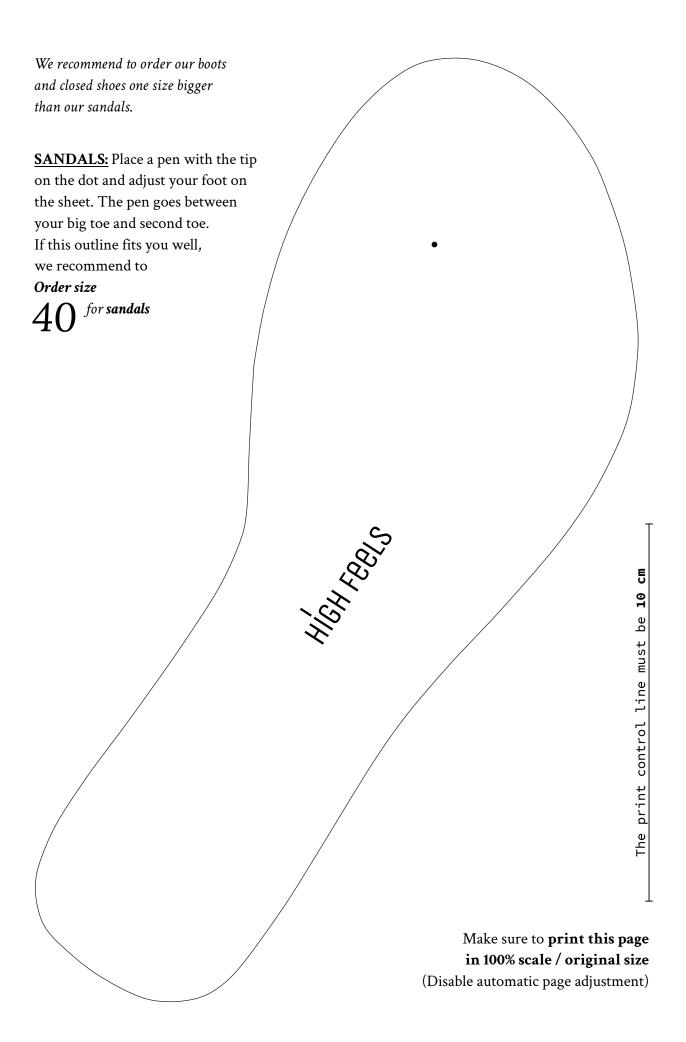
(Disable automatic page adjustment)

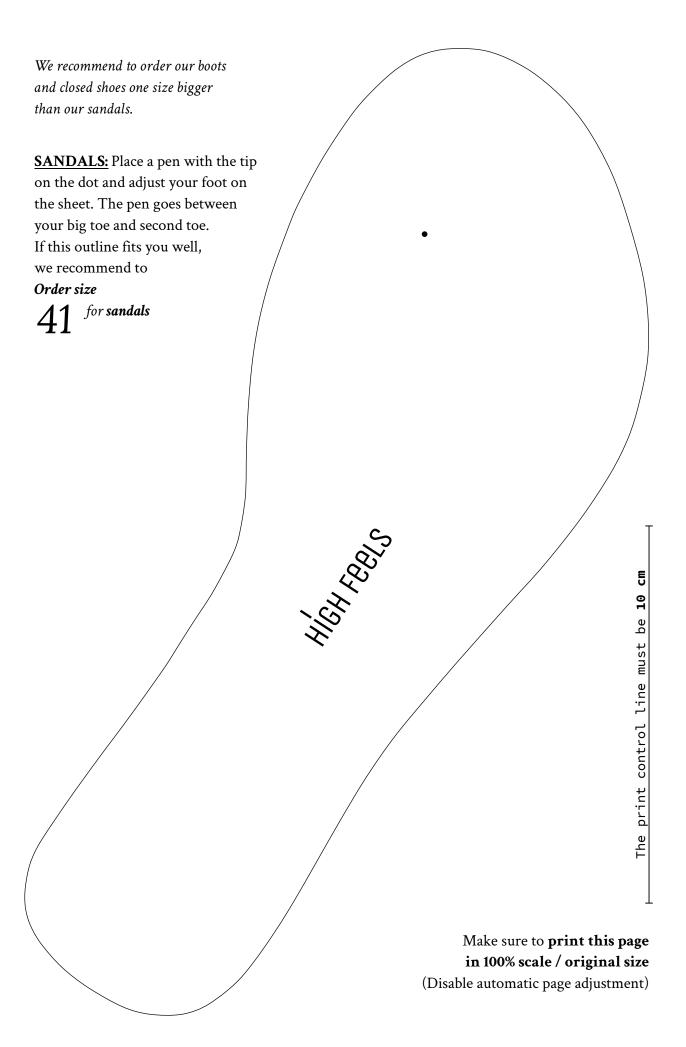
We recommend to order our boots and closed shoes one size bigger than our sandals. **SANDALS:** Place a pen with the tip on the dot and adjust your foot on the sheet. The pen goes between your big toe and second toe. If this outline fits you well, we recommend to Order size 37 for sandals The print control line must be 10 cm Make sure to print this page in 100% scale / original size

(Disable automatic page adjustment)

We recommend to order our boots and closed shoes one size bigger than our sandals. **SANDALS:** Place a pen with the tip on the dot and adjust your foot on the sheet. The pen goes between your big toe and second toe. If this outline fits you well, we recommend to Order size 38 for sandals The print control line must be 10 cm Make sure to print this page in 100% scale / original size (Disable automatic page adjustment)







We recommend to order our boots and closed shoes one size bigger than our sandals. **SANDALS:** Place a pen with the tip on the dot and adjust your foot on the sheet. The pen goes between your big toe and second toe. If this outline fits you well, we recommend to Order size 42 for sandals The print control line must be 10 cm Make sure to print this page in 100% scale / original size (Disable automatic page adjustment)

We recommend to order our boots and closed shoes one size bigger than our sandals. **SANDALS:** Place a pen with the tip on the dot and adjust your foot on the sheet. The pen goes between your big toe and second toe. If this outline fits you well, we recommend to Order size 43 for sandals The print control line must be 10 cm Make sure to print this page in 100% scale / original size (Disable automatic page adjustment)